


# Removable stainless steel hinged rail, 800mm



### **Product details**

Warranty: 5 years

Max rated load: 135 kg

Doc M compliant: Yes

Suitable for wet areas: Yes

#### **Features**

- Compliant with Part M of the Building Regulations
- Hinged rail can be removed when required
- Ligature free wall plate when hinged rail is removed
- Includes lift and lock stainless steel hinged rail
- Non-corrosive stainless steel construction

## **Finish options**



White RAL 9016



Dark blue RAL 5011



Dark grey RAL 7016



Grey RAL 7005



Satin Stainless Steel



Polished Stainless Steel

# Product description Product code


Removable hinged rail, stainless steel, 32mm diameter, 800mm, white (RAL 9016)	240380/WH
Removable hinged rail, stainless steel, 32mm diameter, 800mm, dark blue (RAL 5011)	240380/DB
Removable hinged rail, stainless steel, 32mm diameter, 800mm, dark grey (RAL 7016)	240380/DG
Removable hinged rail, stainless steel, 32mm diameter, 800mm, grey (RAL 7005)	240380/GY
Removable hinged rail, stainless steel, 32mm diameter, 800mm, satin	240380/SS
Removable hinged rail, stainless steel, 32mm diameter, 800mm, polished	240380/SP

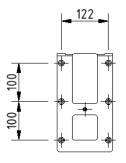
#### Disclaimer

NYMAS Group makes every effort to ensure that the information provided on this data sheet is correct. However, we cannot guarantee this, and accept no liability for any information or advice given on this data sheet.

# NYMA CARE

# Dimensions (mm)





WALL PLATE ONLY

